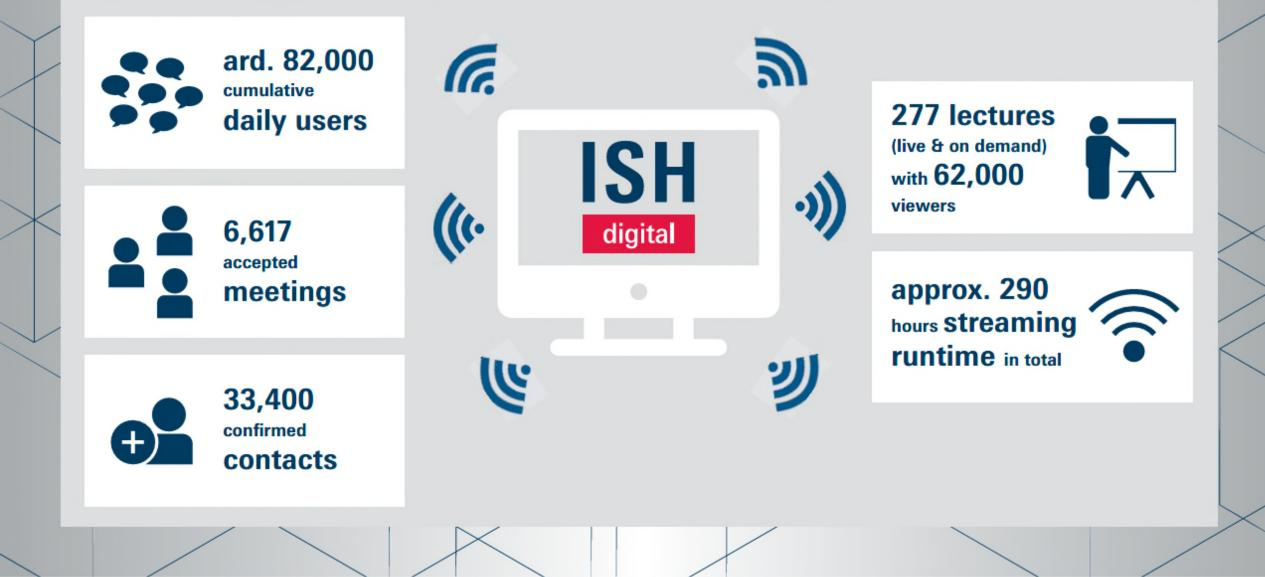


ISH digital in figures 2021







China

Netherlands

(276)

(265)

(243)

(239)

(237)

Spain

Japan

Belgium



Visitor structure





35%

Industry



7% Building and energy services

7%

Other



3% Local authorities/ municipalities

14% Retail and

16% Engineering/

(interior) architects

wholesale trade

planning office/

Interest in the offer



22 % Heat generation, heating systems and heat transfer

17% Bathroom Experience

27% Installation technology

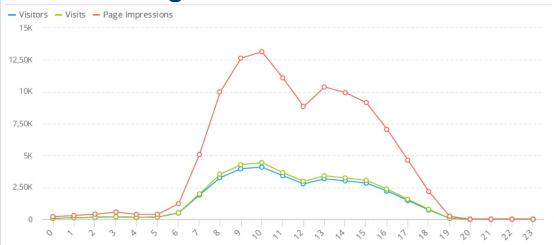
digita

17 % Refrigeration, airconditioning and ventilation technology

6% System, room and building automation, energy management, measuring and test equipment

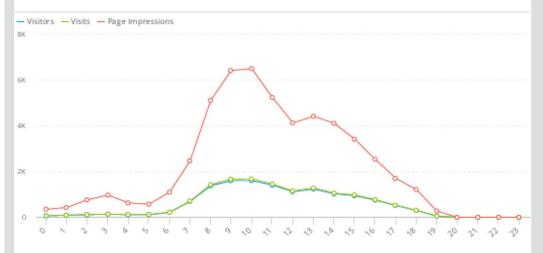
1% Tools, mounting materials

Traffic ISH digital Plattform – 22 March 2021



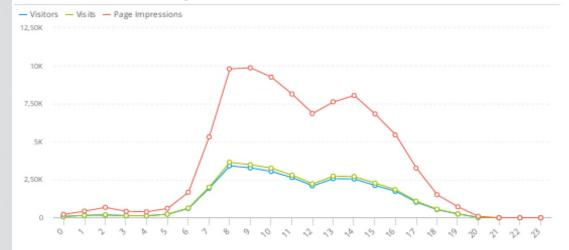
Total Visitors:	17.683
Total Visits:	33.501
Total Page Impressions:	107.714
Average Duration:	7min 43 sec

Traffic ISH website – 22 March 2021



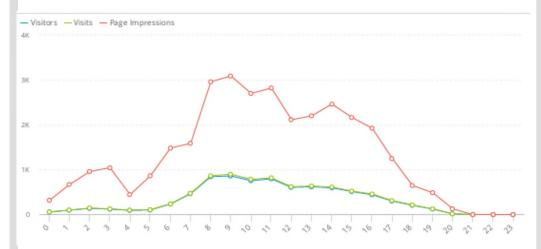
Total Visitors:	9.651
Total Visits:	12.859
Total Page Impressions:	52.383
Average Duration:	7min 06 sec

Traffic ISH digital Plattform – 23 March 2021



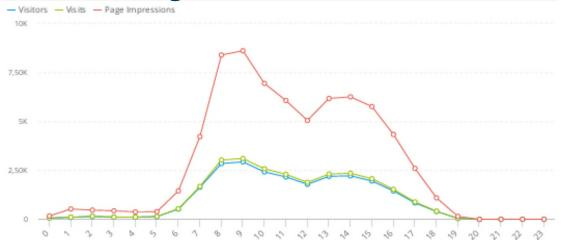
Total Visitors:	15.289
Total Visits:	28.204
Total Page Impressions:	87.282
Average Duration:	6min 48 sec

Traffic ISH website – 23 March 2021



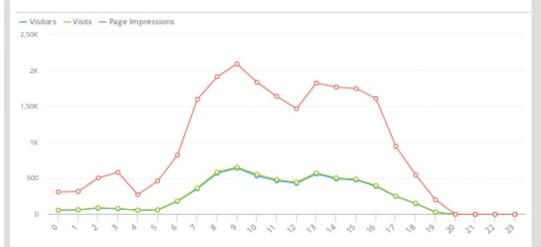
Total Visitors:	5.938
Total Visits:	7.573
Total Page Impressions:	32.379
Average Duration:	7min 10 sec

Traffic ISH digital Plattform – 24 March 2021



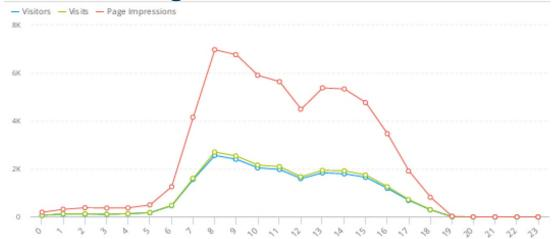
Total Visitors:	13.214
Total Visits:	23.612
Total Page Impressions:	69.506
Average Duration:	6min 10 sec

Traffic ISH website – 24 March 2021



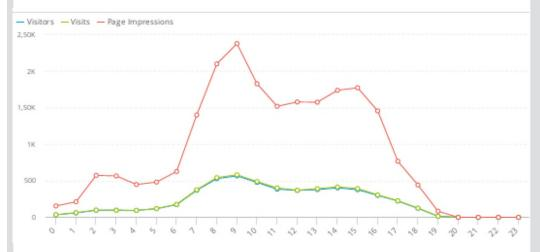
Total Visitors:	4.505
Total Visits:	5.627
Total Page Impressions:	22.480
Average Duration:	6min 51 sec

Traffic ISH digital Plattform – 25 March 2021



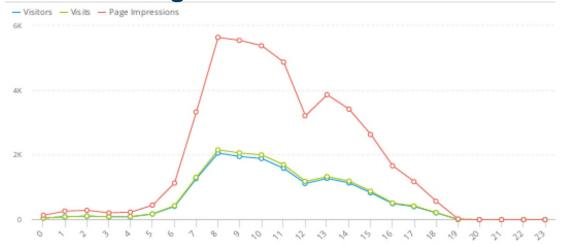
Total Visitors:	11.705
Total Visits:	20.527
Total Page Impressions:	59.098
Average Duration:	5min 37 sec

Traffic ISH website – 25 March 2021



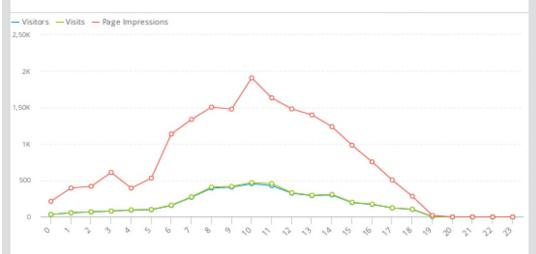
Total Visitors:	3.952
Total Visits:	4.885
Total Page Impressions:	21.731
Average Duration:	7min 34 sec

Traffic ISH digital Plattform – 26 March 2021



Total Visitors:	9.051
Total Visits:	14.907
Total Page Impressions:	44.087
Average Duration:	5min 46 sec

Traffic ISH website – 26 March 2021



Total Visitors:	3.076
Total Visits:	3.829
Total Page Impressions:	18.267
Average Duration:	8min 01 sec



Top 10 Pages – ISH digital Platform (8.3. – 30.4.2021)

	Page	Impressions	Duration (Average)
1	Start Page	159.456	2 min 02 sec
2	Registration / Login-Page	106.046	1 min 02 sec
3	Exhibitor Section – Teams – Inbounds Leads	41.848	3 min 02 sec
4	Conference Program	32.540	2 min 05 sec
5	Interested in me	17.701	1 min 44 sec
6	Edit Profile	15.691	2 min 32 sec
7	Exhibitor Section – Teams – Start Page	19.393	2 min 44 sec
8	My Schedule	11.010	2 min 24 sec
9	Networking	10.652	2 min 12 sec
10	Exhibitor Section – Teams – Company-Chat	4.986	3 min 19 sec



	Page	Impressions	Duration (Average)
1	ISH Contactor – Exhibitor Search	134.438	0 min 55 sec
2	Start Page	95.043	1 min 40 sec
3	Planning & Preparation	15.385	1 min 47 sec
4	Information for exhibitors	10.803	2 min 15 sec
5	Events	9.273	2 min 12 sec
6	Top-Themes	5.237	1 min 48 sec
7	Installers / Skilled Trades	5.091	2 min 35 sec
8	ISH Exhibitors Registration	4.176	3 min 04 sec
9	FAQ	3.913	5 min 36 sec
10	Profile of ISH	3.700	2 min 08 sec

Results Visitor Newsletter

	Betreff	Datum	Subscription: • 15.442 Total	
1	ISH 2021 becomes digital	22.09.2020	• 7.964 German	/
2	ISH digital to focus on matchmaking and lead generation	30.10.2020	• 7.478 English	
3	Fuel Cell 4.0: Chances for our buildings	19.11.2020	Opening	
4	The ISH Contactor is online – see now who is taking part in March	25.01.2021	Rate 35%	
5	With the focus on future-oriented themes – ISH digital sets new impulses	05.02.2021		1
6	First class, informative, topical – the ISH digital programme of events	24.02.2021		/
7	The ISH digital 2021 platform is open	11.03.2021		٢
8	Save the Date: ISH digital Pre-Event on 17 March	15.03.2021		
9	On Monday starts ISH digital 2021	18.03.2021		
10	ISH digital 2021 – no lip service, but solutions	26.03.2021		
11	ISH digital goes into an extension	30.03.2021		L
				1

Social Media Activities 103.539 Fans in 2.061 Follower You Tube 490 subsribers 9.849 Follower

Date 22 - 26. March 2021

G



• 33.222 reached contacts

- 857 Interactions
- 51 Posts
- 27.583 Impressions
- 1.883 Interactions
- 71 Posts
- You Tube
- 130.730 views
- 109.132 Impressions
- 1.346 Interactions
- 109 Tweets / Retweets